WYOMING LOTTERY CORPORATION

Joint Judiciary Committee November 3, 2015



AGENDA

- FY15 Financial End
- Final Audit
- Q1 Financials
- Sales Comparison
 - Year-over-year
- Revenue
- Problem Gambling
- Online Presence
- Cowboy Draw



Financial Reports



JUST MAYBE

12:09 PM 10/22/15 Accrual Basis

Wyoming Lottery Corp Profit & Loss Budget vs. Actual July 2014 through June 2015

	FY 15			
	TOTAL			
	Jul '14 - Jun 15	Budget	+ Favorable	% of Budget
Ordinary Income/Expense				
Total 40000 - Income / Revenues	17,531,435.00	18,548,258.00	-1,016,823.00	94.52%
Total 48000 · Other Revenues	87,487.00			
Total Income	17,618,922.00	18,548,258.00	-929,336.00	94.99%
Cost of Goods Sold				
Total 50000 - A Direct Gaming Costs	9,746,432.98	9,525,738.00	220,694.98	102.32%
Total 51000 · B Gaming Expenses	3,206,703.19	3,318,282.00	-111,578.81	96.64%
Total COGS	12,953,136.17	12,844,020.00	109,116.17	100.85%
Gross Profit	4,665,785.83	5,704,238.00	-1,038,452.17	81.8%
	Jul '14 - Jun 15	Budget	- Favorable	% of Budget
Expense				
Total 60000 - Business Expenses	95,349.95	127,617.00	-32,267.05	74.72%
Total 61000 - Contract Services	3,640,811.11	4,369,000.00	-728,188.89	83.33%
Total 62000 · Facilities and Equipment	156,027.78	59,339.00	96,688.78	262.94%
Total 63000 · Operations	106,745.30	107,700.00	-954.70	99.11%
Total 64000 · Personnel Salarles & Benefits	974,181.88	1,014,380.00	-40,198.12	96.04%
67000 - Pension Expense	171,627.00			
Total Expense	5,144,743.02	5,678,036.00	-533,292.98	90.61%
Net Ordinary Income	-478,957.19	26,202.00	-505,159.19	-1,827.94%
Other Income/Expense				
70000 - Interest Income	32.49			
81000 - Interest Expense	38,769.66	36,404.00	2,365.66	106.5%
Total Other Expense	38,769.66	36,404.00	2,365.66	106.5%
Net Other Income	-38,737.17	-36,404.00	-2,333.17	105.41%
	Jul '14 - Jun 15	Budget	+ Favorable	% of Budget
Net Income	-517,694.36	-10,202.00	-507,492.36	5,074.44%

9:41 AM	Wyom	ning Lottery Corp
10/29/15	P	rofit & Loss
Accrual Basis	July 201	14 through June 2015
	-	- Jul '14 - Jun 15
Ordinary Inco	mo/Expondo	541 14-541 15
Incom		
	000 · Income / Revenues	
40	41000 · Mega Millions Sales (net)	4,939,751.00
	42000 · Power Ball Sales (net)	9,059,334.00
	43000 · Cowboy Draw Sales (net)	5,055,554.00
	43050 · Cowboy Draw Sales (net)	-164,065.00
	43000 · Cowboy Draw Sales (net) - (
	Total 43000 · Cowboy Draw Sales (net)	
То	tal 40000 · Income / Revenues	17,531,435.00
		17,551,455.00
48	000 · Other Revenues	40 407 00
	48700 · CD Jackpot Indemnification(ne	•
-	48500 · Application Fees (Fidelity-Res)	
10	tal 48000 · Other Revenues	87,487.00
Total I	ncome	17,618,922.00
Cost o	of Goods Sold	
50	000 · A Direct Gaming Costs	
	50100 · Prize Expense - Low Tier/ Hi	2,907,171.87
	50200 · Prize Expense - MUSL	4,972,762.11
	50300 · Prize Expense CD Jackpot	1,866,499.00
То	tal 50000 · A Direct Gaming Costs	9,746,432.98
51	000 · B Gaming Expenses	
	51100 · Gaming Retail Commissions	1,050,328.12
	51200 · Gaming Retail Validation Bonu	s 19,812.07
	51300 · Vendor Expense - (Intralot)	2,136,563.00
То	tal 51000 · B Gaming Expenses	3,206,703.19
Total		12,953,136.17
Gross Pro	ofit	4,665,785.83
Expen	se	
60	000 · Business Expenses	
	60200 · Board Expenses	
	60205 · Board Compensaton	23,025.00
	60210 · Board Meetings	2,907.19
	60220 · Board Travel	19,078.08
	Total 60200 · Board Expenses	45,010.27
	60230 · Employee Recruitment & Reloc	ate 1,394.98
	60240 · Insurance	8,378.49
	60260 · Membership Dues	40,566.21
То	tal 60000 · Business Expenses	95,349.95
61	000 · Contract Services	
	61100 · Accounting / Audit Fees	23,505.82
	61200 · Legal Fees	86,612.85
	61300 · Marketing	3,293,610.60
	61500 · Outside Contract Services (IT)	140,154.51
	61600 · Payroll Services	3,129.05
	61700 · Retail Investigation	93,798.28
То	tal 61000 · Contract Services	3,640,811.11

9:41 AM 10/29/15 Accrual Basis

Wyoming Lottery Corp Profit & Loss July 2014 through June 2015

Jul '14 - Jun 15 7,567.68 62100 · Fleet Expenses 62200 · Depr and Amort - Allowable 141,016.75 62300 · Equip Rental and Maintenance 141.93 62500 · IT Equipment 1,299.09 62000 · Facilities and Equipment - Other 6,002.33 156,027.78 Total 62000 · Facilities and Equipment 63000 · Operations 18,265.38 63100 · Communications 63200 · Office Costs 25,597.33 63400 · Other Types of Expenses 482.59 63500 · Rent & Janitorial 62,400.00 Total 63000 · Operations 106,745.30 64000 · Personnel Salaries & Benefits 64100 · Employee Benefits 99,209.58 64200 · Employee Compensation 748,768.36 64300 · Employee Parking 2,400.00 64400 · Employee Vacation Expense 12,480.36 64500 · Employer Payroll Taxes 61,496.11 65000 · Ep Withheld Federal Income Tax 9,774.00 65100 · Ep Withheld Social Security Tax 1,591.22 66000 · Travel 66100 · Employee Conference & Training 7,328.71 66200 · Employee Travel 31,133.54 Total 66000 · Travel 38,462.25 Total 64000 · Personnel Salaries & Benefits 974,181.88 67000 · Pension Expense 171,627.00 5,144,743.02 Total Expense Net Ordinary Income -478,957.19 Other Income/Expense Other Income 70000 · Interest Income 32.49 32.49 Total Other Income Other Expense 81000 · Interest Expense 38,769.66 38,769.66 Total Other Expense -38,737.17 Net Other Income -517,694.36 Net Income

FINAL AUDIT

- Audit opinion: (summarized) Financial statements present fairly, in all material respects, in accordance with accounting principles generally accepted in the United States of America.
- New this year: GASB Statement #68 is the new standard implemented this year by all agencies participating with the Wyoming Retirement System. This represents the agencies portion of the state retirement liability.
- Revenues of 17.5 million
- Unclaimed prizes to DOH 166,000
- Investment in capital assets of \$757,000
- We reduced the debt. In total, the LOC Available \$3,000,000.00, we borrowed \$2,625,020.00, at the end of FY 15 our line of credit balance was \$1,426,325.00. We have paid in total to date \$2,042,398.37. Leaving a current balance of \$582,621.63
- Change in net position in 2015 (\$517,692) of which approximately \$200,000 is attributable to the new GASB 68 requirement. The remainder is a result of revenues beginning in August and not at the beginning of FY15



10:21 AM 10/29/15 Accrual Basis

Wyoming Lottery Corp Profit & Loss Budget vs. Actual July through September 2015

	FY 16 QTR 1			
	TOTAL			
	Jul - Sep 15	Budget	+ Favorable	% of Budget
Ordinary Income/Expense				
Total 40000 · Income / Revenues	6,251,417.00	6,758,648.00	-507,231.00	92.5%
Total 48000 · Other Revenues	-108,331.00	-132,737.00	24,406.00	81.61%
Total Income	6,143,086.00	6,625,911.00	-482,825.00	92.71%
Cost of Goods Sold				
Total 50000 - A Direct Gaming Costs	3,291,204.91	3,953,430.00	-662,225.09	83.25%
Total 51000 · B Gaming Expenses	1,125,736.41	1,221,173.00	-95,436.59	92.19%
Total COGS	4,416,941.32	5,174,603.00	-757,661.68	85.36%
Gross Profit	1,726,144.68	1,451,308.00	274,836.68	118.94%
	Jul - Sep 15	Budget	- Favorable	% of Budget
Expense				
Total 60000 - Business Expenses	55,141.76	52,750.00	2,391.76	104.53%
Total 61000 - Contract Services	742,430.68	464,780.00	277,650.68	159.74%
Total 62000 · Facilities and Equipment	57,181.99	3,855.00	53,326.99	1,483.32%
Total 63000 · Operations	31,042.01	33,355.00	-2,312.99	93.07%
Total 64000 · Personnel Salaries & Benefits	239,451.37	305,111.00	-65,659.63	78.48%
Total Expense	1,125,247.81	859,851.00	265,396.81	130.87%
Net Ordinary Income	600,896.87	591,457.00	9,439.87	101.6%
Other Income/Expense				
70000 - Interest Income	11.68	0.00	11.68	100.0%
81000 - Interest Expense	5,017.25	5,518.00	-500.75	90.93%
Total Other Expense	5,017.25	5,518.00	-500.75	90.93%
Net Other Income	-5,005.57	-5,518.00	512.43	90.71%
	Jul - Sep 15	Budget	+ Favorable	% of Budget
Net Income	595,891.30	585,939.00	9,952.30	101.7%

PAGE 7

11:22 AM 10/29/15	trjening zenerj eerp		
Accrual Basis		July through September 2015	
		Jul - Sep 15	
Ordinary Income/	Expense		
Income			
	Income / Revenues		
	00 · Mega Millions Sales (net)	27 201 00	
	41050 · Mega Millions Discount 41000 · Mega Millions Sales (net) - Other	-27,391.00 1,015,999.00	
	al 41000 · Mega Millions Sales (net)	988.608.00	
	00 · Power Ball Sales (net)		
	42050 · Powerball Discount	-39,424.00	
	42000 · Power Ball Sales (net) - Other	2,143,838.00	
lot	al 42000 · Power Ball Sales (net)	2,104,414.00	
430	00 · Cowboy Draw Sales (net)	3,158,395.00	
	0000 · Income / Revenues	6,251,417.00	
	Other Revenues		
	00 · CD Jackpot Indemnification(net)	-108,831.00	
	00 · Application Fees (Fidelity-Res) 8000 · Other Revenues	500.00	
101214	oooo · Ouler Revenues	-100,551.00	
Total Incor	me	6,143,086.00	
Cost of Go	oods Sold		
50000 ·	A Direct Gaming Costs		
501	00 · Prize Expense - Low Tier/ Hi	1,059,140.44	
	00 · Prize Expense - MUSL	1,190,797.47	
	00 · Prize Expense CD Jackpot	1,041,267.00	
lotal 5	0000 · A Direct Gaming Costs	3,291,204.91	
51000 ·	B Gaming Expenses		
	00 · Gaming Retail Commissions	373,706.16	
512	00 · Gaming Retail Validation Bonus	8,735.94	
	00 · Vendor Expense - (Intralot)	743,294.31	
Total 5	1000 · B Gaming Expenses	1,125,736.41	
Total COG	\$	4,416,941.32	
Gross Profit		1,726,144.68	
Expense			
	Business Expenses		
	200 · Board Expenses		
	60205 · Board Compensaton	3,900.00	
	60210 · Board Meetings	794.54	
	60220 · Board Travel	5,972.60	
Tot	al 60200 · Board Expenses	10,667.14	
602	40 · Insurance	3,715.51	
602	60 · Membership Dues	40,759.11	
Total 6	0000 · Business Expenses	55,141.76	

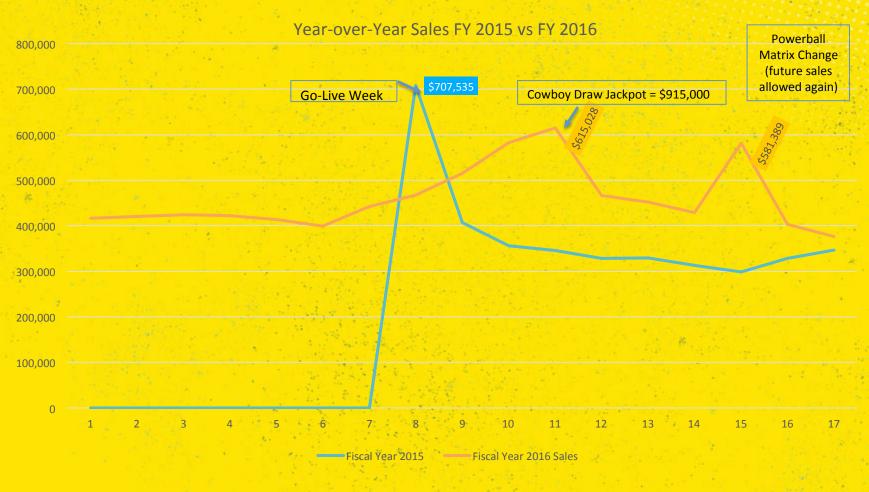
11:22 AM	Wyoming Lottery Corp		
10/29/15	Profit &	Loss	
Accrual Basis	s July through Sep	July through September 2015	
		Jul - Sep 15	
	61000 · Contract Services		
	61100 · Accounting / Audit Fees	227.00	
	61200 · Legal Fees	18,190.00	
	61300 · Marketing	704,176.40	
	61500 · Outside Contract Services (IT)	16,134.73	
	61600 · Payroll Services	624.65	
	61700 · Retail Investigation	3,077.90	
	Total 61000 · Contract Services	742,430.68	
	62000 · Facilities and Equipment		
	62100 · Fleet Expenses	363.94	
	62200 · Depr and Amort - Allowable	54,753.21	
	62300 · Equip Rental and Maintenance	14.84	
	62000 · Facilities and Equipment - Other	2,050.00	
	Total 62000 · Facilities and Equipment	57,181.99	
	63000 · Operations		
	63350 · Outside Services	2,106.84	
	63100 · Communications	3,408.27	
	63200 · Office Costs	3.863.90	
	63400 · Other Types of Expenses	0,000.00	
	63410 · Petty Cash Over/Short	3.00	
	63400 · Other Types of Expenses - Other	60.00	
	Total 63400 · Other Types of Expenses	63.00	
	63500 · Rent & Janitorial	21.600.00	
	Total 63000 · Operations	31.042.01	
	-		
	64000 · Personnel Salaries & Benefits		
	64100 · Employee Benefits		
	64150 · 401(k) Benefit	4,772.38	
	64100 · Employee Benefits - Other	42,745.11	
	Total 64100 · Employee Benefits	47,517.49	
	64200 · Employee Compensation	164,038.17	
	64300 · Employee Parking	5,466.64	
	64400 · Employee Vacation Expense	-1,677.60	
	64500 · Employer Payroll Taxes 66000 · Travel	18,760.99	
	66100 · Employee Conference & Training	5,489.52	
	66200 · Employee Travel	1,412.83	
	Total 66000 · Travel	6,902.35	
		0,002.00	
	Total 64000 · Personnel Salaries & Benefits	241,008.04	
To	tal Expense	1,126,804.48	
Net Ordin	ary Income	599,340.20	

11:22 AM 10/29/15	Wyoming Lottery Corp Profit & Loss
Accrual Basis	July through September 2015
	Jul - Sep 15
Other Income/Expense	
Other Income	
70000 · Interest Income	11.68
Total Other Income	11.68
Other Expense	
81000 · Interest Expense	5,017.25
Total Other Expense	5,017.25
Net Other Income	-5,005.57
Net Income	594,334.63

11:47 AM Wyoming I	_ottery Corp		11:47 AM Wyo	ning Lottery Corp
40/20/45			10/00/45	• • •
	Datance Sneet		Accrual Basis	alance Sheet
As of Septer	,		AS OT	September 30, 2015
	Sep 30, 15			Sep 30, 15
ASSETS				
Current Assets			LIABILITIES & EQUITY	
Checking/Savings			Liabilities	
10000 · Jonah Bank - Checking	382,190.79		Current Liabilities	
10025 · Prize Fund Account			Accounts Payable	
10070 · Cowboy D. Secondary Prize Fund	83,470.56		20000 · Accounts Payable	899,153.77
10025 · Prize Fund Account - Other	38,065.08		Total Accounts Pavable	899.153.77
Total 10025 · Prize Fund Account	121,535.64			,
			Other Current Liabilities	
10050 · Prize Account Petty Cash-(Till)	905.00		22000 · Jonah Loan Account	731,399.07
10075 · Restricted Fidelity Fund cash			23000 · Other Current Liability	-
10076 · Retailer Fund	45,244.17		23100 · Unearned Revenue (net)	202,426.00
Total 10075 · Restricted Fidelity Fund cash	45,244.17		23700 · Prize Pool Liability	
			23750 · Cowboy Draw Jackpot L	iability 355.900.00
Total Checking/Savings	549,875.60		23700 · Prize Pool Liability - Oth	
			Total 23700 · Prize Pool Liability	845,772.47
Other Current Assets				010,112.11
12000 · Other Current Asset			Total 23000 · Other Current Liability	1,048,198.47
12100 · Deposits - Building	5,000.00		Total 2000 Chief Current Elability	1,040,130.47
12400 · Pre Paid Insurance	7,572.00		24000 · Payroll Liabilities	
12650 · Pre Paid Prize Expense - MUSL	40,332.20		23500 · Accrued Vacation	25,161.76
12655 · Prepaid Gaming Expense	75,951.14		23300 · Accrued WC & UI Taxes	4,148.04
12800 · Retail Accounts Receivable	203,916.76		Total 24000 · Payroll Liabilities	29.309.80
Total 12000 · Other Current Asset	332,772.10		Total 24000 · Payton Liabilities	23,303.00
Total Other Current Assets	332,772.10		Total Other Current Liabilities	1,808,907.34
Total Current Assets	882,647.70		Total Current Liabilities	2,708,061.11
Fixed Assets			Long Term Liabilities	
13025 · Lease Hold Improvement - Other	20,785.00		26000 · Net Pension Liability	598,600.00
13100 · Office Equipment - Other	87,653.25		Total Long Term Liabilities	598,600.00
13200 · Vehicles - Other	108,574.00			
Total 13000 · Fixed Assets	217,012.25		Total Liabilities	3,306,661.11
Accum. Depreciation	-56,228.31			
Total Fixed Assets	160,783.94		Equity	
Other Assets			32000 · Retained Earnings	-1,816,854.46
14000 · Other Assets			33000 · WRSNet Position Prior Per. Adj.	-32,415.00
14100 · Amortizable Intangible Assets			Net Income	595,891.30
14200 · Intangible Assets	681.920.46		Total Equity	-1,253,378.16
14500 · Accumulated Amortization	-153,173.65			
Total 14100 · Amortizable Intangible Assets	528,746.81		TOTAL LIABILITIES & EQUITY	2,053,282.95
14700 · WyoLotto Trademark	42,575.50			
Total 14000 · Other Assets	571,322.31			
15000 · Def. Outflow of ResContr.	49,764.00			
15100 · Def. Outflow of Rescontr.	49,080.00			
15200 · Def. Outflow of Res-CIPS	339,685.00			
Total Other Assets	1.009.851.31			
I VIGI ULICI ASSELS	1,009,001.01			
TOTAL ASSETS	2,053,282.95			

PAGE 9

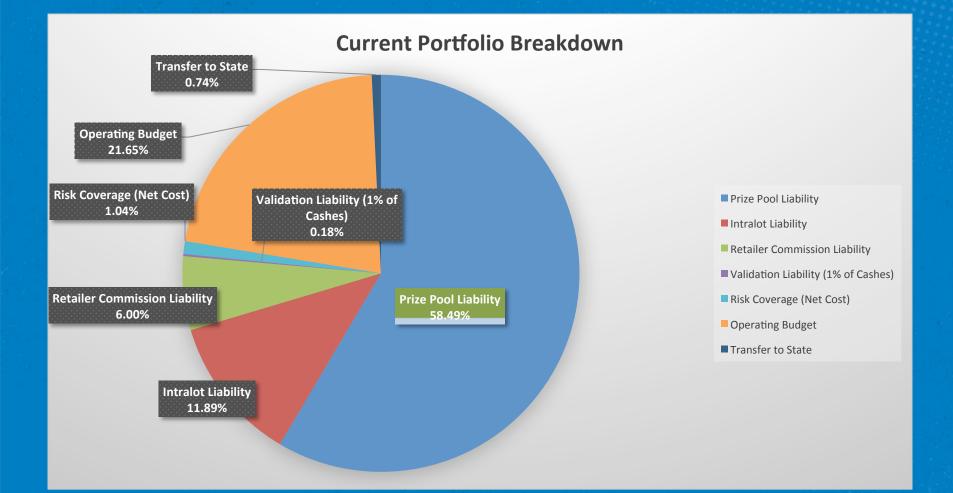
SALES COMPARISON FY'16 YEAR-OVER-YEAR



WYOMING LOTTERY CORPORATION

PAGE 10

CURRENT REVENUE CHART



WYOMING LOTTERY CORPORATION

PROBLEM GAMBLING



WYOMING LOTTERY CORPORATION

PROBLEM GAMBLING

- Attended the National Conference on Problem Gambling on July 10 and July 11, 2015.
- Summary
 - Keynote Speaker: David Mee-Lee, M.D.; Chief Editor, The ASAM Criteria and Senior Vice President, The Change Companies, NV & CA

"Addiction is a primary, chronic disease of brain reward, motivation, memory and related circuitry (August 15, 2011). Pathologically pursuing reward and/or relief by substance use and other behaviors." (ASAM's Revamped Definition of Addiction)



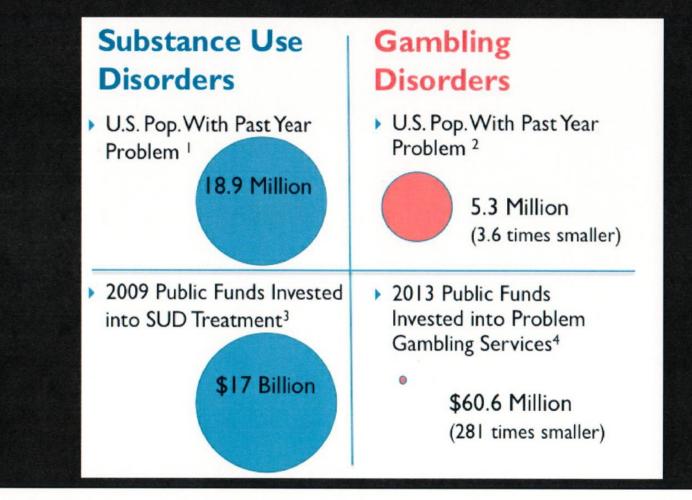
PROBLEM GAMBLING, STATISTICS

According to Dr. Mee-Lee:

- A gambling disorder often co-exists with substance-related disorders as well as other mental disorders.
- Various estimates indicate that 1 2% of U.S. adults and 2 4% of U.S. adolescents are diagnosable with Gambling Disorder (The ASAM Criteria, 2013)
- Lifetime prevalence is about 0.4% 1% females and 0.2% males (DSM-5, page 587/2013)
- Up to half of individuals in treatment for gambling disorder have suicidal ideation and about 17% have attempted suicide. (DSM-5, page 587/2013)
- For 6 9 million Americans, gambling is a damaging behavior that can harm relationships, family life and careers.

Comparison of Prevalence & Public Funding for SUD & Gambling Disorders USA 1. SAMHSA(2012); 2. Williams, Volberg, &

Stevens (2012). 3. SAMHSA (2013). 4. APGSA & NCPG National Survey (2013). Excludes private insurance payments, client private payments, etc.





www.changecompanies.net

PROBLEM GAMBLING STUDIES

Massachusetts Study

- Most people are not gamblers or recreational gamblers
- Severe problem gamblers have sustained impaired control; experience significant and negative impairment
- Men are 3x more likely to have a gambling problem than women
- Those who have a high school or less education are more likely to have a problem gambling issue than those with a college degree
- Casino gambling, private wagering sports betting, horseracing and online (web) betting are the type of activities associated with problem gambling
- Raffles, <u>lottery</u> and traditional games have the least impact
- Studies were conducted in 12 states and MA, OR and WA have a bit higher rate of Problem Gamblers than other states who participated in the study.

PROBLEM GAMBLING CONFERENCE

Dr. Jeff Marotta, was trained as clinical psychologist at the University of Nevada, Reno and has specialized in the field of problem gambling since 1997. He is a certified gambling addition counselor, researcher, author, trainer and consultant. Dr. Marotta is the President and Senior Consultant at Problem Gambling Solutions and a Clinical Associate Professor in the Department of Psychiatry at Oregon Health and Sciences University.

"How do we reach problem gamblers?"



PROBLEM GAMBLING CONFERENCE

Main Message:

- It is not about more messaging
- There is more money going toward treatment but there are not gamblers going into treatment
- There is a need to go where gamblers are and to figure out how to reach people who have a problem gambling issue
 - ✓ Healthcare reform
 - ✓ Leverage the internet; chat rooms; email
 - ✓ Website
 - ✓ Be at venues where gamblers are (i.e., correctional facilities, clinics, medical centers)
 - Harness the power of Recovery resources who are willing to share their experience

WLC & DEPARTMENT OF HEALTH

The team at WLC and DOH are focused on the following:

- Educating each other on corporate and agency operations, limitations and abiding by statute.
- Currently, DOH has instituted an action that will provide data on the number of individuals reporting a gambling issue. Initial information should be available within three months.
- Our working Charter is nearly completed.
 - There is an emphasis on training and leveraging NCPG resources
 - Determining the best meeting plan that would include public outreach and input



WLC & DEPARTMENT OF HEALTH

To-date, there is \$49,306 available for use by WLC and DOH. These monies are a result of unclaimed prize monies ending FY15. Every dollar will be designated to problem gambling and responsible gaming efforts.



RESPONSIBILITY

COMMUNITY RESPONSIBILITY

- Lottery continues to demonstrate responsibility to the community and citizens of Wyoming.
 - ✓ Limit on one transaction (spend) is \$125
 - ✓ Products are not available 24 hours per day
 - Problem Gambling Hotline Phone Number is posted on the back of our tickets, playslips and on our website.
 - ✓ On our website and directly under the Play tab there is a link to Problem Gambling information.

COMMUNITY RESPONSIBILITY

- Continued education regarding Problem and Responsible Gaming.
- ✓ Games are operated with utmost integrity and security
 - With each game release and with various upgrades, the central system is tested.
 - With each new game released, the RNG is tested
 - With each batch release, the SOW is thoroughly reviewed for accuracy and release outcomes are verified.
 - In advance of all system changes and modifications and as a proactive approach in change management, risks are documented, assessed and analyzed.



RESPONSIBILITY

To ensure that the gaming vendor's system is operating properly, lottery invested in an Internal Control System (ICS). This system allows for 24/7 monitoring of the central gaming system (CGS) and if there is a balancing issue or the CGS is not operating as scoped, lottery is alerted.

This ICS system provides lottery as well as its players with a sense of security that the central gaming system is operating with the highest degrees of integrity.





SOCIAL & DIGITAL



A GROWING FAN BASE

facebook	28,351 fans : 4,126,428 reach since 6/2014
twitter	766 followers
Pinterest	106 followers
Instagram	329 followers
Google+	104 followers : 50,225 Views
Email	40,547 subscribers

FACEBOOK: WHERE WE STAND

Wyoming	584,153 people : 28,351 fans : 20.6%		
Montana	1.024M people : 23,822 fans : 2.3%		
Idaho	Idaho 1.634M people : 34,336 fans : 2.1%		
Colorado	5.356M people : 52,537 fans : 0.9%		
North Dakota	ota 739,482 people : 4,441 fans : 0.6%		
Oregon	Oregon 3.97M people : 46,343 fans : 1.2%		
Nebraska	1.882M people : 65,097 fans : 3.4%		

DIGITAL STATS SINCE INCEPTION



Sessions: 2,415,035 Users: 720,961 Page views: 4,858,560 Average Time on Site: 1 minute, 35 seconds



Desktop: **46.23%** Mobile: **41.73%** Tablet: **12.04%** Mobile + Tablet: **53.77%**



Total Emails Delivered: **865,855** Total Emails Opened: **211,934** Open Rate: **34.43%**

(Average Open Rate for Gaming Emails: 17.7% I Source: Smart Insights)

LOTTERY'S POSITIVE IMPACT ON THE COWBOY STATE

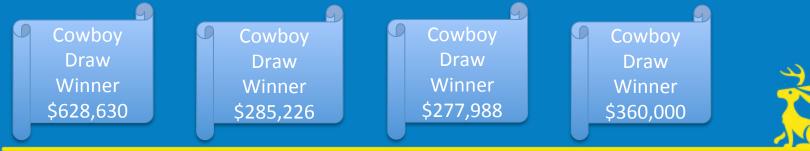
- FY15 resulted in 440 retailers
 - Received \$1,088,532 in revenue
- FY15 resulted in Wyoming Winners claiming:
 - \$4,555,697.00 in winnings.
- FY15 resulted in more Wyoming jobs!
 - Vendor hired nine (9) permanent employees and EIGHT (8) were residents of the Cowboy State.
 - Vendor hired temporary employees (8) for a variety of Lottery related promotions.
 - Through attrition, Lottery hired two employees and both are residents of Wyoming.





Tickets for the Cowboy Draw game are sold ONLY in Wyoming, giving WyoLotto players higher chances of winning prizes.

Since the game's launch on March 15, four lucky players have hit the jackpot and more than 300 players have won \$1,000 each. Total winnings for just the Cowboy Draw game have reached over an estimated \$2 million.



QUESTIONS?

THANK YOU